# anasonic



Before attempting to connect or operate this product please read these instructions carefully and save this manual for future use.

> N1004-0 3TR003327AAA Printed in Japan

#### Cautions:

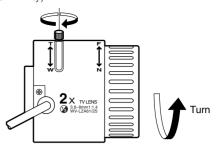
· Clean the lens face with care.

Do not clean the lens with strong or abrasive detergents. Use lens tissue or a cotton tipped applicator and ethanol. Wipe carefully not to scratch the lens surface.

Do not use strong or abrasive detergents when cleaning the lens body.

Use a dry cloth to clean the lens body when dirty. In case the dirt is hard to remove, use a mild detergent and wipe gently.

2. Turn the focus ring toward the "F" and set it to short of stopped position (over infinity).



3. Shoot an object more than 10 m (30 feet) away. Adjust the flangeback of the camera.

Verify that an object located 1.2 m (4 feet) away can be brought into focus by turning the focus ring after moving the zoom lock screw all the way to the "W".

- 4. Set the zoom lock screw to a point between "T" and "W" to choose the desired angular field of view.
- 5. Tighten the zoom lock screw by turning it clockwise.
- 6. Bring the desired object into focus by turning the focus ring.

### **Mounting the Lens**

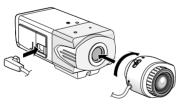
Note: Also refer to the operating instructions for the camera together.

1. Set the lens type selector on the camera as follows.

ALC/ELC → ALC DC/VIDEO → DC

2. Mount the lens by turning it clockwise on the lens mount of the

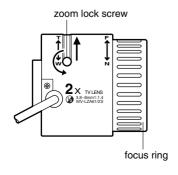
camera.



3. Connect the lens cable to the auto iris lens connector on the side of the camera

#### Adjustment

1. Loosen the zoom lock screw by turning it counterclockwise, and then set this screw to the "T" position.



## **Specifications**

Image size: ø6 mm [4.8 mm (H) x 3.6 mm (V)]

Focal length: 3.8 mm - 8 mm

Maximum aperture ratio: 1:1.4 (Wide), 1:1.8 (Tele)

Angular field of view

Horizontal:  $35.6^{\circ} - 73.6^{\circ}$ 26.6° - 53.4° Vertical:

Focusing range:  $1.2 \text{ m} - \infty (3.9 \text{ ft} - \infty)$ Iris: Auto iris (DC type) CS-mount, 1"-32UN Mount:

Ambient operating temperature: -10°C - +50°C (14°F - 122°F) Dimensions: 61 mm (W) x 53 mm (H) x 46 mm (D)

2-3/8" (W) x 2-1/16" (H) x1-13/16" (D)

Weight: 75 g (0.165 lbs.)

Weight and dimensions indicated are approximate. Specifications are subject to change without notice.

Panasonic Digital Communications & Security Company Unit of Matsushita Electric Corporation of America

**Security Systems Group** 

Executive Office: One Panasonic Way 3E-7, Secaucus, New Jersey 07094

Eastern: One Panasonic Way, Secaucus, NJ 07094 (201) 348-7303 Central: 1707 N.Randal Road, Elgin, IL 60123 (847) 468-5205 Western: 6550 Katella Ave., Cypress, CA 90630 (714) 373-7840

PANASONIC CANADA INC.

Ontario, L4W 2T3 Canada (905)624-5010
PANASONIC SALES COMPANY
DIVISION OF MATSUSHITA ELECTRIC OF PUERTO RICO INC. San Gabriel Industrial Park 65th Infantry Ave. KM. 9.5 Carolina, P.R. 00985 (809)750-4300